Fast Heuristic for Ricochet Robots

Jan Hůla^{1,2} oa, David Adamczyk¹ ob and Mikoláš Janota² oc

¹ Institute for Research and Applications of Fuzzy Modeling, University of Ostrava,
Ostrava, 701 03, Czech Republic

² Czech Technical University in Prague, Prague, Czech Republic
{jan.hula, david.adamczyk}@osu.cz, mikolas.janota@cvut.cz

Keywords: Multi-agent Pathfinding, Heuristic Algorithms, Ricochet Robots, Subgoals

Abstract:

In this contribution, we describe a fast heuristic for a logical game called Ricochet Robots in which multiple robots cooperate in order to reach a goal. The heuristic recursively explores a restricted search space using subgoals that correspond to interactions of two robots. Subgoals are expanded according to an estimated length of a complete solution, which makes the algorithm reminiscent of the A^* algorithm. The estimated length is a lower bound of the length of the real solution, and this allows us to prune subgoals using the best solution found thus far. After eliminating all remaining subgoals, we are guaranteed that the best solution found is the shortest solution from the restricted search space. Moreover, we show that the restricted search space contains a large portion of optimal solutions of the empirical distribution of 1 million random problems. We believe that the presented ideas should generalize to other search problems in which multiple independent agents could block or help each other.

1 INTRODUCTION

This contribution presents a fast heuristic (Edelkamp and Schrodl, 2011; Pearl, 1984) for a logical game called *Ricochet Robots*. In this game, the player controls independent robots placed on a grid with obstacles and tries to get one particular robot to the desired goal position, ideally in the least amount of steps. The heuristic is based on several novel ideas which should generalize to other search problems in which multiple independent agents could block or help each other. The main idea stems from the fact that empirically the distribution of randomly generated problems induces optimal solutions with a property that we can exploit to restrict the search space.

Our approach works by enumerating all possible solutions with this property. The search can be viewed as a version of the A* algorithm (Hart et al., 1968) that searches over the state space of possible meeting points of pairs of robots. Two types of relaxations for the length of a path are used to effectively prune the search space.

The text of this contribution is structured as follows: In Section 2 we describe the problem, in Sec-

^a https://orcid.org/0000-0001-7639-864X

tion 3 we present an empirical distribution of optimal solution types which serves as a motivation for our approach, in Section 4, the search algorithm is described, Section 5 contains experimental results, Section 6 contains related work which is followed by discussion and conclusion in Sections 7 and 8, respectively.

2 PROBLEM DESCRIPTION

Ricochet Robots is a puzzle board game designed by A. Randolph. The player controls multiple movable pieces (robots) placed on a square grid with several obstacles (walls) between two adjacent tiles. The robots are allowed to move only in vertical or horizontal directions and once they start moving, they can stop only when blocked by a wall or another robot. The goal is to cover target tiles with robots of the corresponding color with the least number of moves. In our case, we will focus on games with only one target tile.

Each step of a game consists of selecting a robot and a direction. Before executing the next move, the previous move needs to be fully executed. To reach the target tile, the corresponding robot may need the assistance of other robots to stop at tiles from which

b https://orcid.org/0000-0002-7794-104X

c https://orcid.org/0000-0003-3487-784X

it can get to the target tile. The helper robots may also need assistance from other robots, and this makes the reachability problem interesting. The game with k robots and one target tile was proven to be NP-Complete by Engels et al. (Engels and Kamphans, 2006). For completeness, we provide a formal definition of the game adapted from Masseport et al. (Masseport et al., 2019):

Definition 1. Ricochet Robots is a class of 1-player games parametrized by the size of a grid and the number of robots. The board state of this game with grid size $n \times n$ and k robots consists of:

- 1. A square grid of size $n \times n$
- 2. A set $R = \{r_1, ..., r_k\}$ of k robots where $r_i = (x_i, y_i)$ with $1 \le x_i, x_j \le n$. The robot r_1 is designated to be the target robot.
- 3. A target tile $g = (x_g, y_g)$
- 4. A set $O = \{\{(o_i, o_j), (o_{i'}, o_{j'})\} : |o_i o_{i'}| + |o_j o_{j'}| = 1\}$ of obstacles with $1 \le o_i, o_j, o_{i'}, o_{j'} \le n$

A game state is valid if $\forall i (\neg \exists j ((i \neq j) \land (r_i = r_j)))$. In plain language, two robots cannot be in the same position at the same time. The goal of the game is to reach a state where $r_1 = g$. Possibly, we may rank solutions by the number of moves they contain.

The rules of the game could be described as follows: At each move, the player selects a robot $r_i = (x_i, y_i)$ and a direction $d \in \{(0,1), (0,-1), (1,0), (-1,0)\}$. The board state is updated by deleting the robot at position (x_i, y_i) and adding it at position $(x_i, y_i) + dt$, where t is the smallest value such that $(x_i, y_i) + dt + d \in R$ or $\{(x_i, y_i) + dt, (x_i, y_i) + dt + d\} \in O$. In plain language, the robot moves in the chosen direction until it is blocked by another robot or by an obstacle.

In order to make the problem easily visually understood, the individual robots are colored and the target tile has the same color as the target robot.

3 EMPIRICAL DISTRIBUTION OF SOLUTION TYPES

The heuristic we use to find the solution can be justified by the fact that, empirically, the optimal solutions (with the least number of moves) tend to have the property which we call *Simple Reverse Dependency (SRD)*. Concretely, this property holds for $\sim 94\%$ of 1 million randomly generated instances. In this section, we describe how we computed this number.

Generating Data for the Analysis First, we generated 1 million random instances as described in Sec-

tion 5.1. In this case, we generated instances of size 16×16 . For each instance, we find the shortest solution with a publicly available solver designed and optimized for Ricochet Robots¹ with a runtime of 60 seconds. Given an optimal solution, we need to explain every move in it. The purpose of every move can be to avoid or help another robot, with the exception that the target robot can also move to reach the target tile. There could also be moves whose purpose is to avoid some robot and help another robot at the same time. We count the moves as helping moves.

To label each move, we iterate over all the moves of a given robot until a state in which this robot is helping another robot (the other robot is blocked by it). If there is such a state, we label all the previous moves as helping moves, and the subsequent moves as still unexplained. If there is no such state, we label all the moves either as avoidance moves or target-reaching moves, depending on whether they are done by a helper robot or a target robot, respectively. We follow this procedure until all the moves of every robot are explained.

Solution Dependency Graph Next, we construct a *Solution Dependency Graph*. This is a multigraph (parallel edges are allowed) where the nodes correspond to individual robots and the edges correspond to sequences of moves. The edges are labeled by the purpose of the moves. For example, if there is a sequence of moves of a green robot whose purpose is to stop the red robot on a given tile, there will be an edge from the node of the green robot to the node of the red robot labeled by the type of interaction *help*. If the green robot is avoiding the red robot, there would be the same edge labeled by type of interaction *avoid-ance*

In order to define and detect the SRD property, we also need to assign an index to the incoming edges of the interaction type *help*. This index reflects the temporal order of helping interactions. This means that if two robots are helping another robot, we will be able to read out of the graph which helping interaction was realized first². The indexing is done independently for each node (i.e. for every set of edges incoming to that node of interaction type *help*).

Representing the optimal solution as such a graph enables us to count how many times a solution of each type occurs in the sample of the million random instances. In Figure 1, we show the five types of the most frequent solutions together with a percentage of solutions covered by each solution type. We can also

¹https://github.com/fogleman/Ricochet

²The helping interaction is realized once the helped robot stops by being blocked by the helping robot.

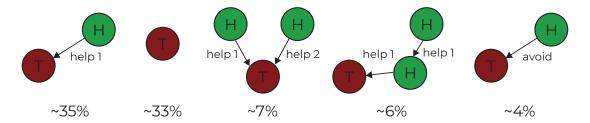


Figure 1: Five most frequent solution types. Nodes with T represent target robots, nodes with H represent helper robots. Together, these types of solutions cover $\sim 85\%$ of 1 million randomly generated solutions. The index of the edges of interaction type help reflects the temporal order as mentioned in the main text.

count the number of solutions with the SRD property, which is defined next.

Simple Reverse Dependency Property We say that a Solution Dependency Graph has a Simple Reverse Dependency property if the following conditions hold:

- 1. The multigraph is a tree.
- 2. There is no node in the graph that would have an incoming and outgoing edge of interaction type *help* and where the outgoing edge would have an index strictly greater than 1.

These conditions specify the property of all solutions, which can be found by our algorithm.

We found that from the sample of 1 million instances, $\sim 94\%$ of the solutions have this property. This finding justifies the use of our heuristic, which effectively searches for the shortest solutions with this property. We call the space of solutions with this property a restricted search space. We note that if the actual shortest solution of the game does not have this property, then there is still a high chance that a longer solution with this property will exist, and our method will find it.

4 THE APPROACH

4.1 High-level Overview

On a high level, our algorithm recursively searches over subgoals between the current and the goal state. At each level of the recursion, the expanded subgoal becomes a current goal, and new subgoals are proposed. These could be expanded further until a feasible solution is found. The subgoals are being expanded according to their optimistically estimated cost, which serves as a lower bound of the real cost

(length of the final solution). This makes the algorithm reminiscent of the A^{\star} search, but here we search over subgoals instead of the low-level states. If a feasible solution is found at some point, its real cost can be used to prune the search space by removing subgoals whose lower bound is higher than the cost of this feasible solution. This pruning enables us to quickly search over all possible subgoals until no unexplored subgoal remains, and this, in turn, guarantees that we will find the shortest solution of the restricted search space.

In the following sections, we describe the whole approach in detail. Section 4.2 describes how the subgoals are enumerated at each node of the recursion tree. Section 4.3 describes the estimation of the cost of the final solution corresponding to a subgoal and finally, Section 4.4 contains a pseudocode of the search algorithm.

4.2 Enumeration of all Possible Subgoals between the Current and the Goal State

Starting from the initial state of the game where the goal is to cover the target tile with the target robot, our algorithm recursively creates subgoals, which are states that should be traversed in the final solution. Each subgoal in the current level of recursion corresponds to a state in which one robot is helping the current target robot to stop at a position from which it can reach the current goal state without any other help. In order to reach such a state, the helper robot needs to reach its helping position, and the target robot needs to reach the position where the helper robot blocks it.

To efficiently enumerate the subgoals, we consider only such states where either the target robot or the helper robot can reach their position in the subgoal state without any further help. For example, if we know that the helper robot is able to reach its helping position in the subgoal then the subgoal will be completed if we figure out how to move the target robot to its corresponding position in this subgoal.

When we expand the subgoal during the search, the position of the robot with unknown reachability status becomes a goal and the whole procedure is repeated. At every node of the recursion tree, the only robots that can be used as helpers are only the ones that have still not been used on the path from the root of the recursion tree to this node. This means that every robot will be able to help only once. To quickly obtain possible subgoals for the target or helper robots, we use the following data structure.

The Graph of Components Each layout of the game can be represented as a directed graph where nodes correspond to tiles and edges to possible transitions between two tiles. That is, there is a directed edge between two nodes if the robot can transition from the source tile to the target tile in one move. A natural concept in such a graph is a strongly connected component. It consists of a maximal collection of nodes so that it is possible to reach every node within the component from every other node within the component. The graph of the typical grid will consist of several such components as depicted in Figure 2.

As visible in this Figure 2 (graph a)), the components could be related by reachability, and therefore we can construct a new graph of components where there is an edge from component a to component b, if it is possible to transition from component a to component b. This graph, which we call reachability graph, allows us to efficiently query all the components reachable from a given tile. We simply check the components which contain the tile and then return them together with all their descendants in this graph. For a tile x, we denote this set of components by \downarrow (x). The same can be done to obtain the set $\uparrow(x)$ of all components from which it is possible to reach the tile x, with the only difference being that we take all ancestors. For small grids, these two mappings from tiles to components can be cached in a dictionary.

If it is possible to reach tile b from tile a without any help, then $\downarrow(a) \cap \uparrow(b) \neq \emptyset$. If there is the possibility to reach the tile b from the tile a with exactly one help from another robot, then the robot that starts at the tile a will at some point need to transition from one of the components of $\downarrow(a)$ to one of the components of $\uparrow(b)$. This transition will be done by a move in which the starting tile is still in $\downarrow(a)$ but the end tile is already in $\uparrow(b)$. We call the starting tile a *pretransition tile* and the end tile a *transition tile*. In this move, the moving robot needs to be blocked by another helping robot that is adjacent to the transition

tile. We call this tile a supporting tile.

Subgoals for the Helper Robots Therefore, to enumerate all subgoals that allow the target robot to reach a tile b from a tile a, we need to find all tiles that allow the robot to transition from \downarrow (a) to \uparrow (b). For that end, we construct another graph, we call transition graph for the target robot, with the nodes again corresponding to components and edges corresponding to possible transitions from one component to the other. In comparison to the first graph, the edges go in the opposite direction, and we ignore the edges corresponding to transitions that are possible without the assistance of another robot. For the grid in Figure 2, there would be an edge that goes from the green component to the red component but not the edge that goes in the opposite direction. If there are multiple tiles that allow for the transition from one component to the other, we add edges for all of them as visible in Figure 2b).

These edges will represent subgoals that could be satisfied by the helper robots. For example, if there is an edge going from \downarrow (a) to \uparrow (b) and \downarrow (a) $\cap \uparrow$ (b) = \emptyset , we know that there is a pretransition tile in one of the components of \downarrow (a) reachable from a and we also know that there is a transition tile in one of the components of \uparrow (b) from which it is possible to reach b. Therefore, the only thing we do not know is whether some helper robot is able to reach the corresponding supporting tile, and this creates a candidate for a new subgoal.

Subgoals for the Target Robot We also need to take into consideration subgoals for the target robot for which we know that some helper robot is able to reach the supporting tile but do not know whether the target robot is able to reach the pretransition tile. To enumerate such subgoals for the target robot, we create a third graph, we call *transition graph for helper robots*, with edges that go from components containing the supporting tile to components containing the transition tile. For the grid in Figure 2, we would add an edge from the blue to the red component because a robot in the blue component could help a target robot to get to the red component. The resulting graph is visible in Figure 2 c).

With each edge, we also store additional information to fully specify the subgoal. These include the positions of the transition, pretransition, and supporting tiles. For every transition tile, there are two possible pairs of the pretransition and supporting tiles because the moving robot can approach the transition tile from one of the two directions and the support-

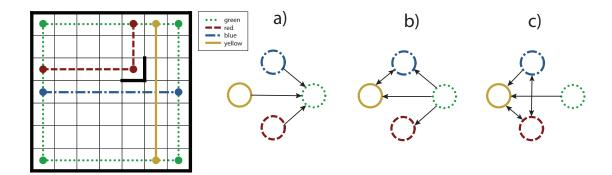


Figure 2: **Component and transition graphs.** The grid on the left shows four components of the grid with the nodes of each component highlighted by a dot. Note that there are other components corresponding to vertical and horizontal lines which are not shown here. The 3 different relations between these components are depicted in the graphs on the right. **a)** The graph of connected components shows which components are reachable from a given component without any assistance. **b)** The transition graph for the target robot shows which components are reachable from a given component with exactly one assistance. **c)** The transition graph for helper robots shows which components could be used in order to assist some robot to reach the desired component. For example, the arrow from the green to the yellow node reflects the fact that some position in the green component (i.e., the top-right corner) can be used to assist some other robot to transition to the yellow component.

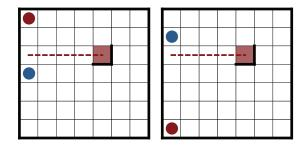


Figure 3: This figure shows that for the transition tile at position (3,1) that enables the red robot to transition to the red component, there are two pairs of pretransition and supporting tiles. This holds in general, for every transition tile there are two such pairs.

ing tile must be adjacent to the transition tile on the opposite side as depicted in Figure 3. In the transition graph for the target robot, we therefore need to store these two pairs of tiles for every edge or create two separate edges, which is what we do in our implementation.

In order to enumerate all helper subgoals which help the target robot to get from the tile a to the tile b, we do the following steps:

4.2.1 Obtaining All Subgoals for the Available Helper Robots

- 1. obtain \downarrow (a) and \uparrow (b) from the reachability graph.
- 2. get all edges in the transition graph for the target robot that go from \downarrow (a) to \uparrow (b).
- 3. for each edge and each available robot at the current recursion level, create a new subgoal in which

- the helper robot needs to reach the supporting tile stored in the edge.
- with each new subgoal, store a reference to a parent subgoal together with the transition and pretransition tiles so that we can later reconstruct the path.

In order to enumerate all target subgoals where the helper robot at tile c helps the current target robot reach the tile b, we do the following steps:

Obtaining all Subgoals for the Current Target Robot

- 1. obtain \downarrow (*c*) and \uparrow (*b*) from the reachability graph.
- 2. get all the edges in the transition graph for helper robots that go from \downarrow (c) to \uparrow (b).
- 3. for each edge and the current target robot, create a new subgoal in which the target robot needs to reach the pretransition tile stored in the edge.
- 4. with each new subgoal, store a reference to a parent subgoal together with the transition and supporting tiles so that we can later reconstruct the path. At the first level of recursion, the parent subgoal is the original goal.

These four steps will be executed for all the available robots at the current recursion level.

4.3 Estimating the Cost of Subgoals

As mentioned in Section 4.1, we may estimate the cost of each subgoal and then expand the subgoals

from the most promising to the least promising. By estimating the cost, we mean that we estimate the length of the full solution of the game which factorizes through this subgoal. Each subgoal has a known and an unknown component. The cost of the subgoal s has the following form:

$$f(s) = g(s) + h(s) \tag{1}$$

where g is the estimated cost of the known component and h is the estimated cost of the unknown component

To explain how these costs are estimated for both the target and helper subgoals, we first introduce the following variables. The value of each variable is given by the context of the subgoal:

- s.a the position of the target robot
- s.b the position of the target tile
- s.c the position of the helper robot
- s.t the position of the transition tile
- s.p the position of the pretransition tile
- s.s the position of the supporting tile
- s.parent the reference to the parent subgoal

We also introduce the following distance measures:

- $d_{\min}(x, y)$ the length of the shortest path from tile x to tile y on a grid with no robots
- \$\tilde{d}_{\text{min}}(x,y)\$ the length of the shortest path from tile x to tile y on a grid with no robots and relaxed rules of the game which allow the robot to stop at every tile during the move

Both distance measures are relaxations. The first one ignores the robots that could potentially block the path and may need to move in order to avoid the moving robot. The second one is much looser relaxation, because it will always give a lower value than the first one. If the tile y is unreachable from the tile x without the help of other robots, the first measure will return ∞ , but the second will return a lower bound of the cost of the solution using other robots. Both of these distance measures could easily be precomputed for each pair of tiles using the Floyd–Warshall algorithm (Floyd, 1962).

The Estimated Cost for the Helper Robot Subgoals In order to estimate the cost f(s) of the subgoal of a helper robot, we use the following expressions for g and h:

$$g(s) = d_{\min}(s.a, s.p) + d_{\min}(s.t, s.b) + 1 + g(s.parrent)$$
$$h(s) = \tilde{d}_{\min}(s.c, s.s)$$

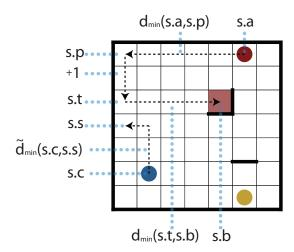


Figure 4: Illustration of individual terms used to compute the estimate cost f(s) of a subgoal s shown in Equation 1

The +1 is for the move from the pretransition tile s.p to the transition tile s.t and g(s.parent) is the cost we accumulated with the subgoals of the ancestor. The cost of the unknown component h is given by relaxation, which allows the robot to stop at any given tile during the move. In Figure 4, we highlight the individual terms in this cost.

The Estimated Cost for the Target Robot Subgoals For the subgoals of the target robot we have:

$$g(s) = d_{\min}(s.c, s.s) + d_{\min}(s.t, s.b) + 1 + g(s.parent)$$

 $h(s) = \tilde{d}_{\min}(s.a, s.p)$

Here, the expressions are similar to the first case, but we swap the roles of the target and helper robots.

4.4 Obtaining the Shortest Solution of the Restricted Search Space

After defining the enumeration of subgoals and estimation of their cost, we now describe the overall algorithm which finds the shortest solution of the restricted search space for the given instance. The pseudocode is visible in Algorithm 1.

The whole algorithm resembles A^* search which uses a priority queue to always expand the node with the lowest estimated cost. In our case, the queue prioritizes subgoals according to the estimated cost computed by f from Equation 1.

The function preprocess precomputes the component graphs mentioned in Section 4.2, the relaxed distance measures mentioned at the end of Section 4.3, and extracts the specification of the final

Algorithm 1 Search for the shortest solution

Input: instance of the game *I*

Output: shortest solution from the restricted search space

- 1: info = preprocess(I)
- 2: finalGoal = info.goal
- 3: frontier = PriorityQueue()
- 4: frontier.put(finalGoal)
- 5: incumb = None
- 6: **while** len(frontier) $\neq 0$ **do**
- 7: current = frontier.get()
- 8: subgoals = getSubgoals(current,info)
- 9: subgoals = evaluate(subgoals)
- 10: incumb = getIncumb(subgoals,incumb,info)
- 11: frontier.merge(subgoals)
- 12: frontier = pruneSubgoals(frontier,incumb)
- 13: end while
- 14: return incumb

goal. The function getsSubgoals generates the subgoals for the target and the helper robots as was described in Section 4.2. The function evaluate evaluates the subgoals as described in Section 4.3. The function getIncumb checks if any of the current subgoals are reachable without further assistance and returns the solution as a current incumbent if its cost is lower than the cost of the old incumbent. Otherwise, it returns the old incumbent. Lastly, the function pruneSubgoals iterates over all subgoals expanded so far and removes them if their estimated cost (which acts as a lower bound) is higher than the cost of the current incumbent solution. During the search, this pruning eliminates many potential subgoals and enables us to completely explore the restricted search space in a short time. Finally, we return the solution with the least number of moves.

There is one detail that we omitted here. The function getIncumb needs to internally check if a given subgoal could be realized without further assistance. For this, it is necessary that the target robot of this subgoal is able to reach the target tile of this subgoal. Nevertheless, this is not sufficient. The solution represented by the realizable subgoal was constructed by considering paths on an empty grid (whose length was estimated by the distance measure d_{\min}). In the actual grid, there may be a robot blocking one of these paths in the solution. In this case, we need to find the least number of moves to move the blocking robot to a nonblocking position. We omit the description of this procedure for the sake of readability.




Figure 5: An illustration of the grid generation process. The grey stripes cannot contain any obstacles. Pair of obstacles creating a corner can be placed only in the white 2×2 "islands". The rows and columns near the border (green overlay) contain only obstacles perpendicular to the border.

5 EXPERIMENTS

This section contains experimental results demonstrating the performance of our algorithm. We first describe the generation process of random instances and the baseline used for comparison. Finally, we provide a table with the results.

5.1 Generating Random Instances of the Game

In order to test and compare our algorithm, we generate random instances of the game with varying difficulty. Each instance of the game can contain an arbitrary arrangement of obstacles, but the instances appearing in the publicly available games follow a concrete pattern. We follow this pattern in order to avoid ad-hoc decisions.

Let us assume that the game grid is of size $n \times n$ and let us ignore the first and last rows and columns of the grid 3 . The resulting sub-grid can be split vertically into stripes each two rows thick and horizontally into stripes each two columns thick. As in the publicly available instances, these stripes alternate between blocking and nonblocking stripes. The nonblocking stripe cannot contain any obstacle and therefore the robot can traverse it from one side to the other

³i.e. we focus on the inner grid with the top-left corner at the cell (2,2) and the bottom-right corner at the cell (n-1,n-1).

without being stopped by an obstacle. The nonblocking stripes of horizontal and vertical direction create "islands" of 2×2 cells that can contain obstacles as seen in Figure 5. Each of these 2×2 cells can contain a pair of perpendicular obstacles that meet at a corner of a cell. There are 8 possibilities to place such a pair of obstacles in each of the 2×2 cells. Therefore, to generate an instance of a game, we iterate over all 2×2 islands that can contain an obstacle, and for each, we sample one of these 8 possible placements with equal probability. The final grid is realized by uniformly sampling n/4 cells along each border of the game and placing obstacles perpendicularly to the given border.

Finally, the instance of a game is completed by placing all robots on the grid and choosing the target cell. The positions of the robots are again sampled randomly but the target cell is sampled only from cells that contain two obstacles meeting at a corner, as shown in Figure 4.

To test the efficiency of our approach, we generated instances with three difficulty levels. This difficulty is given by the size of the grid and the number of helper robots. We tested the following three settings:

Grid size: 32 × 32, 3 helper robots
Grid size: 96 × 96, 3 helper robots
Grid size: 96 × 96, 5 helper robots

5.2 Baseline Algorithm

As a baseline, we use the standard A^* algorithm. This means that the search is done on an exponentially sized directed graph where a node corresponds to a specific position of all the robots. There is an edge from node n_1 to n_2 if it is possible to get from the position n_1 to the position n_2 in a single move. As a lower bound heuristic for A^* we used the relaxation where the target robot can stop anywhere it likes, without the aid of other robots—the heuristic is clearly admissible. The heuristic value is precomputed for each square of the board before search starts. Positions are kept in a hashset in order to avoid re-exploring nodes.

For the comparison visible in Table 1, we set the timeout for A^* to be 900 seconds and for our algorithm to be 30 seconds. In many cases the A^* algorithm failed because of memory restrictions which were set to 16 GB. We also mention that the A^* algorithm was implemented in C++ and our algorithm in *Python*.

5.3 Results

As can be seen in Table 1, the gap between the number of solved instances of the baseline and our algo-

Grid Size	#Helpers	#Instances	A*	Our	
32×32	3	10000	90,8 %	94,7 %	
96×96	3	1000	54 %	87,8 %	
96×96	5	1000	21,2 %	86 %	

Table 1: **Comparison between A* and our algorithm**. As the instances get harder the gap between the proportion of solved of A* and our algorithm increases.

rithm is increasing as the instances get more difficult. We note, that the A^* algorithm always finds the optimal (shortest) solution whereas our algorithm finds the optimal solution from the restricted search space. To quantify how suboptimal are the solutions from the restricted search space, we compare our solutions to the solutions of A^* on the instances with grid size 32×32 where A^* solved many of the instances. On average our algorithm makes ~ 1.4 more steps than the optimal solution.

6 RELATED WORK

The game of Ricochet Robots was already studied in several publications. Computational complexity of this game was studied in (Engels and Kamphans, 2006; Masseport et al., 2019; Hesterberg and Kopinsky, 2017). (Engels and Kamphans, 2006) proof that the reachability decision problem is NP-complete for arbitrary environments. (Masseport et al., 2019) proof that the optimization problem where the goal is to find the shortest solution is Poly-APX-hard. (Hesterberg and Kopinsky, 2017) study the parametrized complexity of this game and show that when fixing the number of robots, the game becomes W[SAT]-hard. In comparison to these works, we do not provide any theoretical insights but show that empirically, the solutions of typical grids played by humans could be found in a much more restricted search space.

Several other works study the use of different logical solvers for Ricochet Robots. (Gebser et al., 2013; Gebser et al., 2015) study the encodings of the game for ASP solvers. (Gouveia et al., 2017) on the other hand study encoding for SAT solvers and shows that SAT solvers are more adequate for Ricochet Robots. We also tested to encode the problem to SAT but this approach was not scalable and performed worse than the A^* algorithm.

Finally, (Butko et al., 2005) study strategies applied by humans when playing the game. Our algorithm is partially inspired by human problem solving which inherently works by proposing subgoals and trying to reach them.

7 DISCUSSION

Our main motivation for this work was to explore a search process that factorizes the problem into a sequence of subgoals. Such factorization to subgoals is an inherent part of human problem-solving and we believe that it holds a great promise for hard sequential decision-making problems with a combinatorially large search space. We have explored the idea of subgoals in this toy domain of Ricochet Robots where the subgoals naturally appear in the form of robot interactions.

There are several ideas in our approach which we believe could be generalized to other domains. First is the idea of restricting the explored solution space after finding a property that holds in the majority of solutions in the empirical distribution of solutions. The most satisfying solution would of course be to analytically derive the distribution of this property of solutions from the distribution of some other property of the problem instances. The second idea is the recursive enumeration of subgoals and the third is the estimation of their cost using a lower bound which can be used to prune a large portion of the subgoals. The proposal of the subgoals and possibly the estimation of their cost would be designed in a domain-specific way or potentially learned by a machine learning component (Czechowski et al., 2021; Held et al., 2018). We leave such generalizations for the future work.

8 CONCLUSION

In this paper, we presented a fast heuristic for the puzzle game called Ricochet Robots. It recursively enumerates subgoals that correspond to interactions between robots. Each subgoal is evaluated using an estimated solution length which acts as a lower bound on the real cost of the solution and the algorithm explores the subgoals in an A^* fashion. The algorithm guarantees to find the shortest solution from the restricted solution space which covers a large portion of solutions from the empirical distribution of 1 million randomly generated problems. Our experimental evaluation shows that our algorithm solves more instances and on average has a much shorter run time than the baseline used for comparison. Lastly, the ideas presented in this paper should be generalizable for other Multi-agent pathfinding problems.

ACKNOWLEDGEMENT

This scientific article is part of the RICAIP project that has received funding from the European Union's Horizon 2020 research and innovation programme under grant agreement No 857306. The results were supported by the Ministry of Education, Youth and Sports within the dedicated program ERC CZ under the project POSTMAN no. LL1902.

REFERENCES

- Butko, N., Lehmann, K. A., and Ramenzoni, V. (2005). Ricochet robots—a case study for human complex problem solving. *Proceedings of the Annual Santa Fe Institute Summer School on Complex Systems (CSSS'05)*, page 95.
- Czechowski, K., Odrzyg'o'zd'z, T., Zbysi'nski, M., Zawalski, M., Olejnik, K., Wu, Y., Kuci'nski, L., and Milo's, P. (2021). Subgoal search for complex reasoning tasks. In *NeurIPS*.
- Edelkamp, S. and Schrodl, S. (2011). *Heuristic* search: theory and applications. Elsevier.
- Engels, B. and Kamphans, T. (2006). Randolph's robot game is np-complete. In *Proceedings of the Twenty-second European Workshop on Computational Geometry (EWCG'06)*, pages 157–160.
- Floyd, R. W. (1962). Algorithm 97: Shortest path. *Communications of the ACM*, 5:345.
- Gebser, M., Jost, H., Kaminski, R., Obermeier, P., Sabuncu, O., Schaub, T., and Lindauer, M. T. (2013). Ricochet robots: A transverse asp benchmark. In *LPNMR*.
- Gebser, M., Kaminski, R., Obermeier, P., and Schaub, T. (2015). Ricochet robots reloaded: A casestudy in multi-shot asp solving. In Advances in Knowledge Representation, Logic Programming, and Abstract Argumentation.
- Gouveia, F., Monteiro, P. T., Manquinho, V. M., and Lynce, I. (2017). Logic-based encodings for ricochet robots. In *EPIA*.
- Hart, P., Nilsson, N., and Raphael, B. (1968). A formal basis for the heuristic determination of minimum cost paths. *IEEE Transactions on Systems Science and Cybernetics*, 4(2):100–107.
- Held, D., Geng, X., Florensa, C., and Abbeel, P. (2018). Automatic goal generation for reinforcement learning agents. *ArXiv*, abs/1705.06366.
- Hesterberg, A. and Kopinsky, J. (2017). The parameterized complexity of ricochet robots. *J. Inf. Process.*, 25:716–723.

- Masseport, S., Darties, B., Giroudeau, R., and Lartigau, J. (2019). Ricochet Robots game: complexity analysis Technical Report. preprint.
- Pearl, J. (1984). Heuristics intelligent search strategies for computer problem solving. In *Addison-Wesley series in artificial intelligence*.